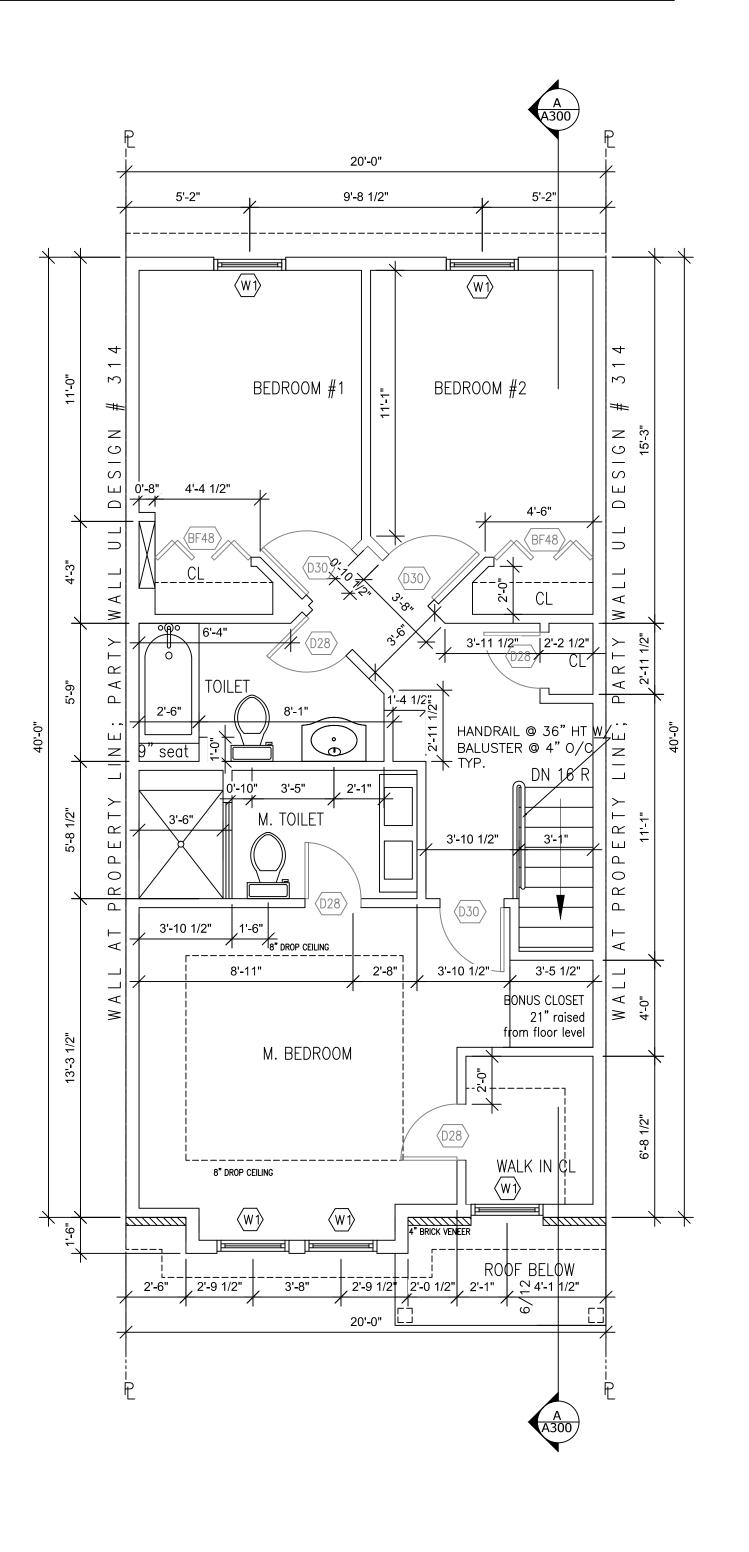
				DOOR /	AND WIN	DOW SCI	HEDULE				
DESCRIPTION	SYMBOL	ACTUAL SIZE		ROUGH OPENING		CLEAR OPENING		CILL LIT	II FACTOR	CHOO	DEMADIC
		W	Н	W	Н	W	Н	SILL HT.	U-FACTOR	SHGC	REMARKS
DOORS	D36	36"	80"			_	_	0	0.35	_	4 PNL.WOODEN
	D30	30"	80"			_	_	0	_	_	
	D28	28"	80"			_	_	0	_	_	
	D60	60"	80"						_	_	
BIFOLD DOORS	BF48	48"	80"			_	_	0	_	_	
	BF60	60"	80"						_	_	
WINDOWS	W1	35- 3 "	59- 3 "	36-1"	60-1"			30"	0.35	0.40	DOUBLE HUNG
	W2	35- 3 "	37- <u>1</u> "	36-1"	38-0"			48"	0.35	0.40	DOUBLE HUNG

20'-0" 20'-0" 9'-10" 4'-1 1/2" 6'-0 1/2" _ _ 2 KITCHEN/BREAKFAST RECREATION ROOM C.O. 9/10 X 8/0 **→** 4'-8 1/2" 3'-5" 10" DROP CEILING FINISH W/1/2" TYPE X GYPSUM BOARD UNDER / 44 L STAIRCASE DN 14R P A R Z |-DINING ROOM HANDRAIL @ 36" HT W/ BALUSTER 4" 0/C 18" DROP CEILING 3'-5 1/2" 10'-0" ×3'-111" HANDRAIL @ 36" HTV/ BALUSTER @ 4" O/C TYP. WALL BELOW STAIR BEDROOM #3 LIVING ROOM UP16R WALK IN CL , 3'-5 1/2" 2'-9 1/2" 5'-7 1/2" 2'-6" 2'-9 1/2" 3'-8" , 2'-9 1/2 4'-1 1/2" WINDOW WELL FIRST FLOOR PLAN CELLAR FLOOR PLAN



DDEN UNG UNG

NOTE:

TEMPERED GLASS.

DEFINED BY IRC 2006 R308.

INSULATION AND FENESTRATION REQUIREMENT BY COMPONENT

FENESTRATION U - FACTOR

WOOD FRAME WALL R - VALUE

SKYLIGHT U - FACTOR CEILING R - VALUE

WOOD FLOOR R - VALUE CRAWL SPACE R - VALUE

BASEMENT R - VALUE

DIMENSION ARE GIVEN FROM FACE TO FACE OF THE STUD EXCEPT PERIMETER

WALL. PERIMETER WALL ARE MEASURED FROM FACE OF SHEATHING.

ALL THE GLAZED DOOR INCLUDING SHOWER ENCLOSURE SHALL HAVE

ALL THE WINDOWS IN HAZARDOUS LOCATION ARE MARKED AS "TMPR"

INDICATING TEMPERED GLASS. THE HAZARDOUS LOCATIONS SHALL BE AS

= 0.35

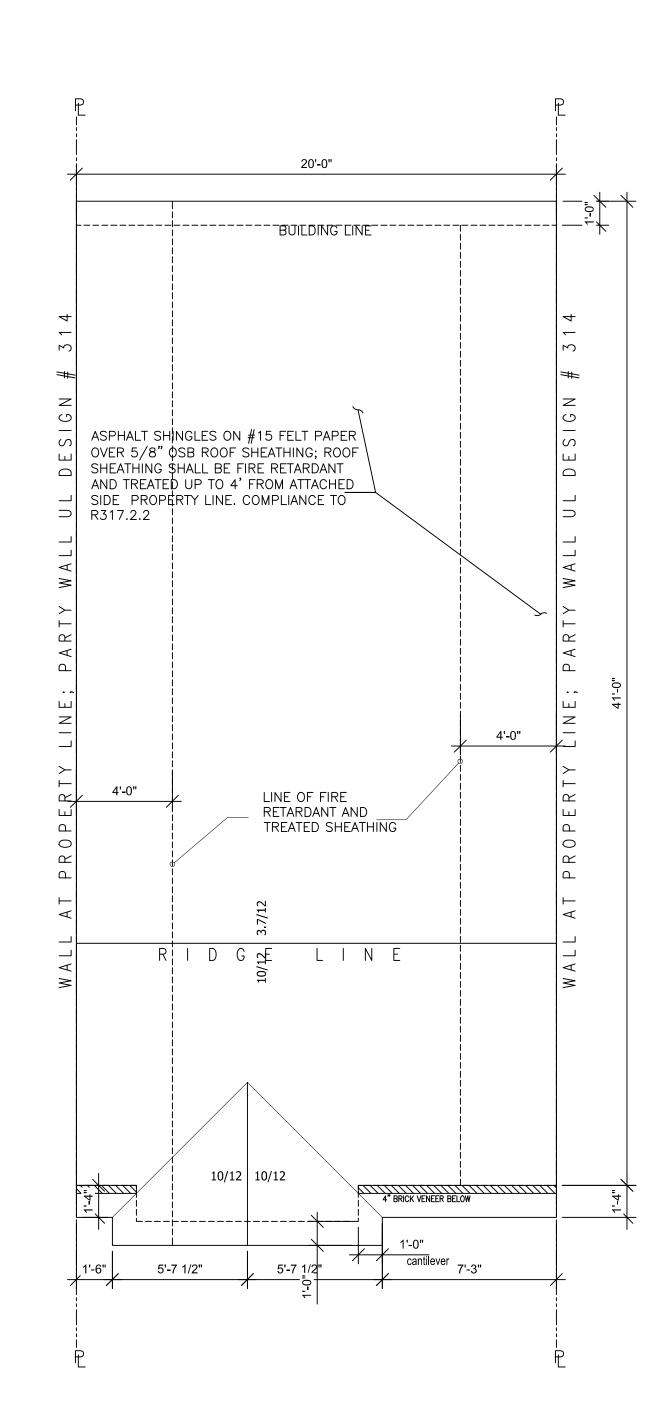
= 0.55


= 49

= 20 = 19

= 19

= 13





-								
ВУ								
DESCRIPTION								
REV.								
DATE								
District-Properties.Com Inc.								

District-Properties. Com Inc.
Residential Development Company
6500 CHILLUM PL, NW
WASHINGTON, DC 20012
TEL: 202 526 8664
FAX: 202 526 6217

ADDRESS:
18 BRANDYWINE ST SE,
WASHINGTON, D.C. 20032

DATE: 03/09/2017

DESIGNED BY: MS

DRAWN BY: OB

CHECKED BY: MS APPROVED BY: MS

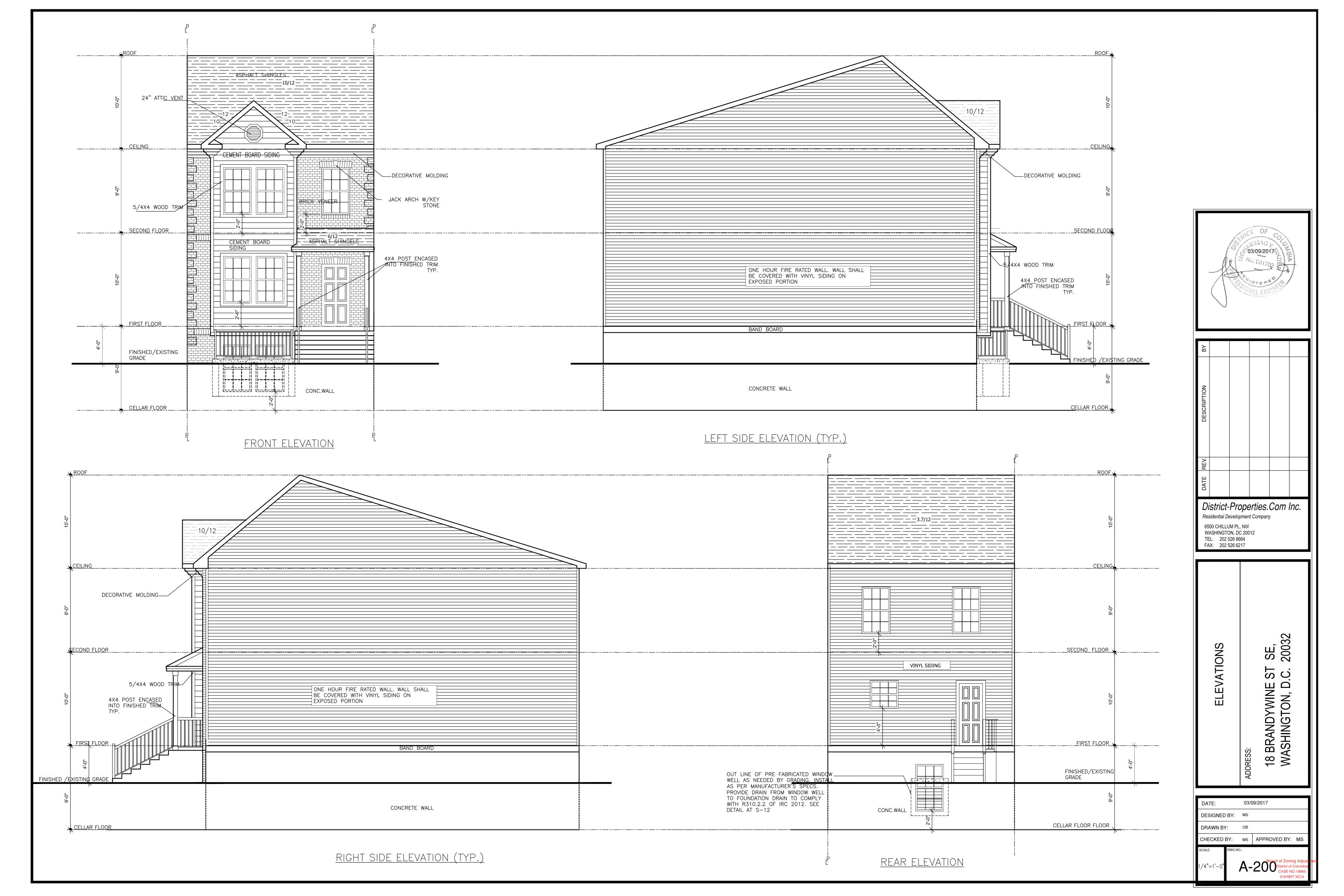
SCALE: DWG NO.:

1/4"=1'-0"

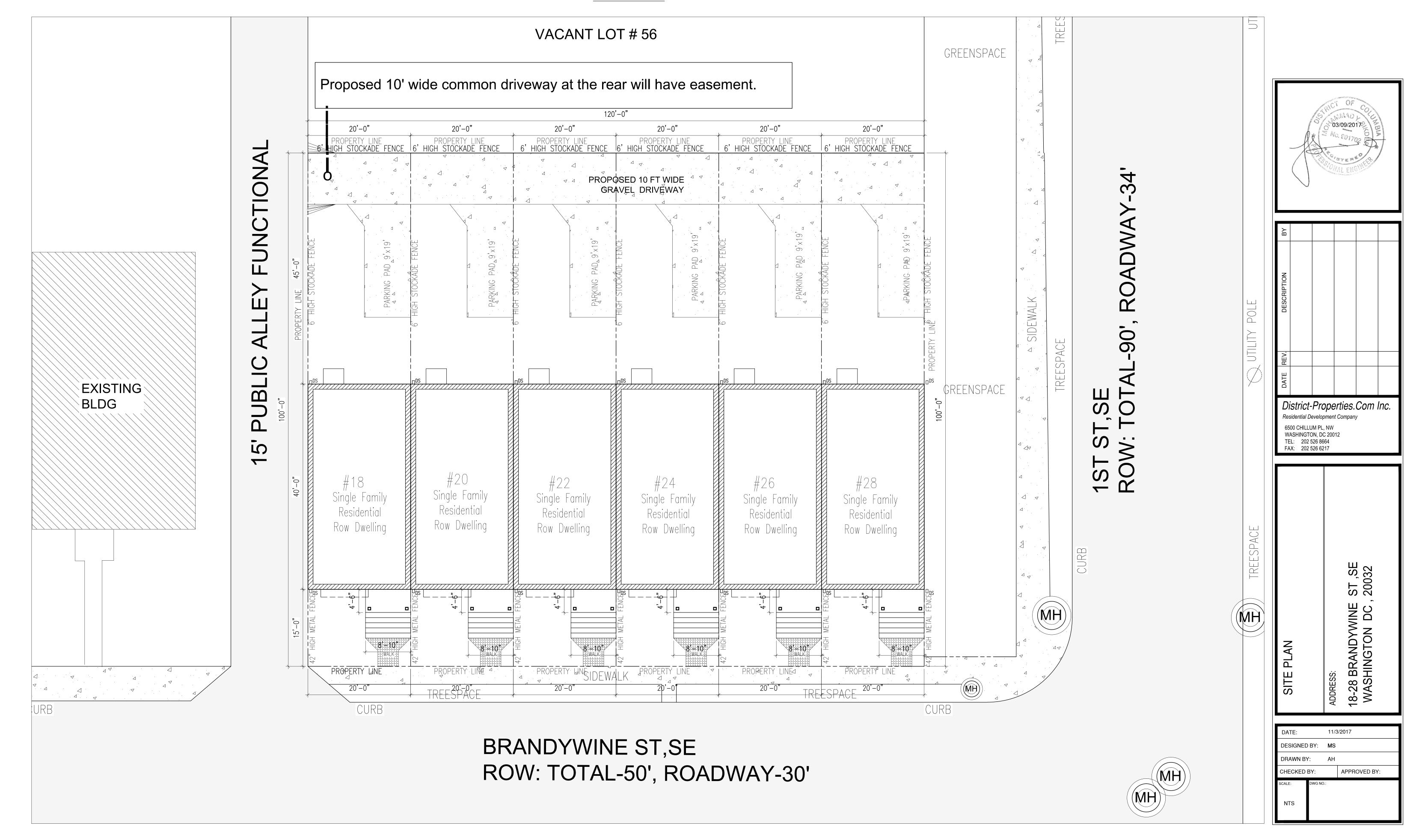
A - 1 Board Zoning Adjustme District of Columbia CASE NO.19665
EXHIBIT NO.5

SECOND FLOOR PLAN

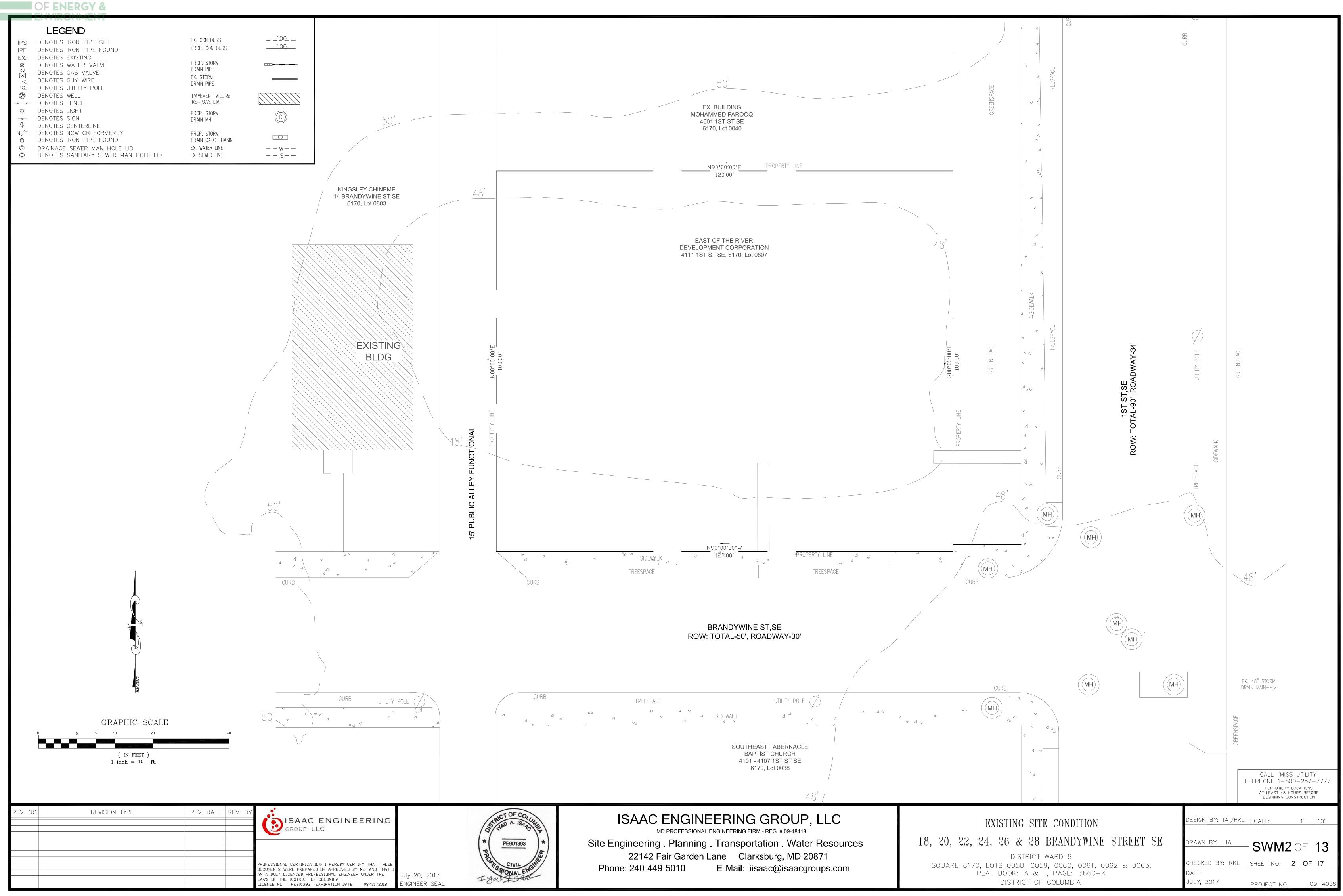
ROOF PLAN



SITE PLAN



★ ★ DEPARTMENT



* * * DEPARTMENT
OF ENERGY &

